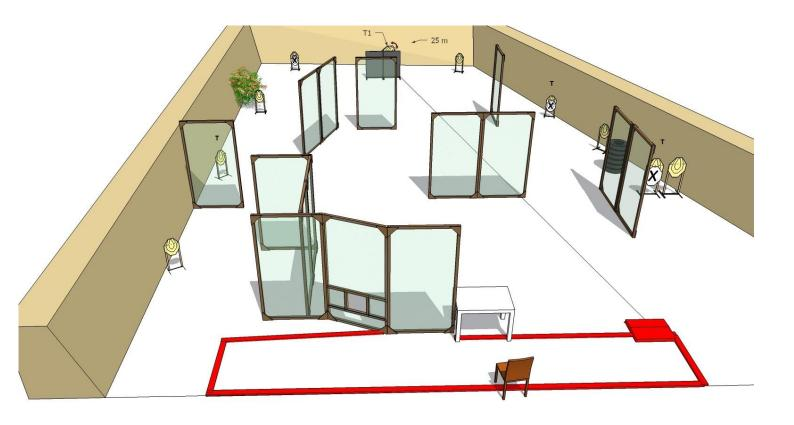
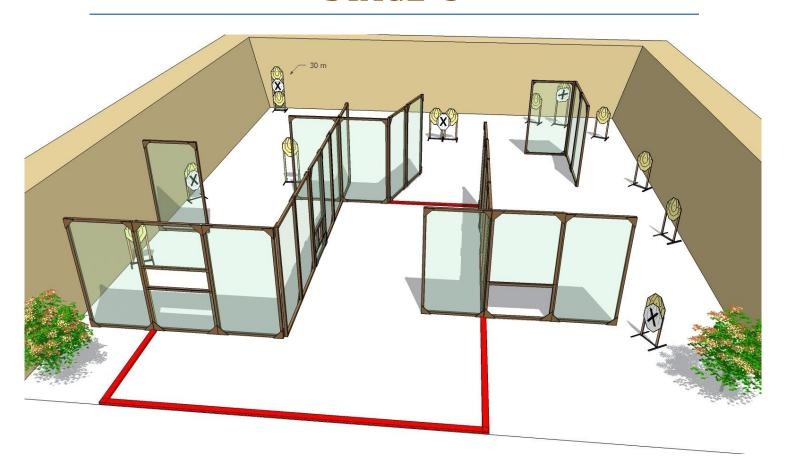


Type:	Short course of fire
Minimum number of rounds:	10
Targets:	3 IPSC Mini Targets, 2 IPSC Targets, 2 NO-SHOOTS
Possible points:	50
Start position:	Standing erect, with the rifle in the ready condition, held in both hands, stock touching the competitor at hip level, barrel parallel to the ground, trigger guard downwards, muzzle pointing downrange and with the fingers outside the trigger guard as denmonstrated
Rifle Ready Condition	Loaded (Option 1).
Time Starts:	On audible signal
Safety angles:	90 degrees left/right and top of the backstop, if finger is inside the trigger guard.
Procedure:	After the starting signal, engage all targets. Steping on metal activator activates moving target T1. All moving targets remains visible at the end of the movement.



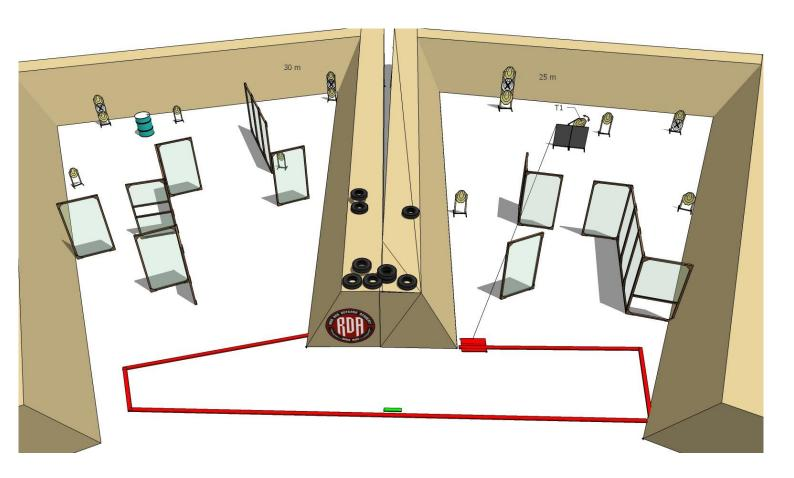
Type:	Medium course of fire
Minimum number of rounds:	20
Targets:	5 IPSC Targets, 5 IPSC Mini Targets, 3 NO-SHOOTS
Possible points:	100
Start position:	Sitiing on the chair, shooters back is touching the back of the chair and boht hands are on the knees, as demonstrated.
Rifle Ready Condition	Unloaded (Option 3): fixed magazine must be empty, detachable magazines removed and chamber must be empty. The action may be open or closed. Rifle is laying flat on the table on the mark.
Time Starts:	On audible signal
Safety angles:	90 degrees left/right and top of the backstop, if finger is inside the trigger guard.
Procedure:	After the starting signal, engage all targets . Steping on metal activator activates moving target T1. All moving targets remains visible at the end of the movement.



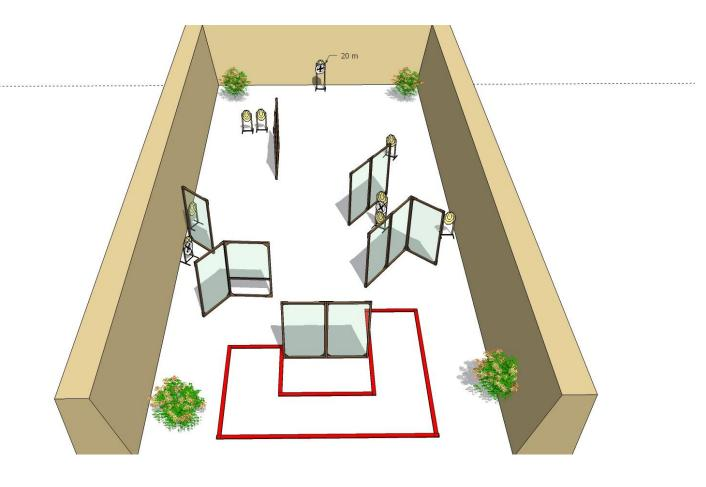
Type:	Long course of fire
Minimum number of rounds:	26
Targets:	4 IPSC Targets, 9 IPSC Mini Targets, 5 NO-SHOOTS
Possible points:	130
Start position:	Standing erect, with the rifle in the ready condition, held in both hands, stock touching the competitor at hip level, barrel parallel to the ground, trigger guard downwards, muzzle pointing downrange and with the fingers outside the trigger guard as denmonstrated
Rifle Ready Condition	Loaded (Option 1).
Time Starts:	On audible signal
Safety angles:	90 degrees left/right. Top of the backstop, if finger is inside the trigger guard.
Procedure:	After the starting signal, engage all targets



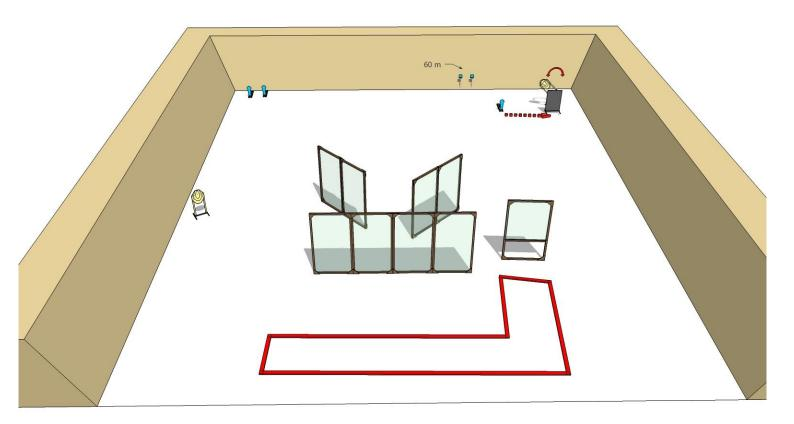
Type:	Short course of fire
Minimum number of rounds:	10
Targets:	2 IPSC Targets, 3 IPSC Mini Targets, 2 NO-SHOOTS
Possible points:	50
Start position:	Standing erect, with the rifle in the ready condition, held in both hands, stock touching the competitor at hip level, barrel parallel to the ground, trigger guard downwards, muzzle pointing downrange and with the fingers outside the trigger guard as denmonstrated
Rifle Ready Condition	Loaded (Option 1).
Time Starts:	On audible signal
Safety angles:	90 degrees left/right and top of the backstop, if finger is inside the trigger guard.
Procedure:	After the starting signal, engage all targets Pulling the handle activates moving target T1. All moving targets remains visible at the end of the movement.



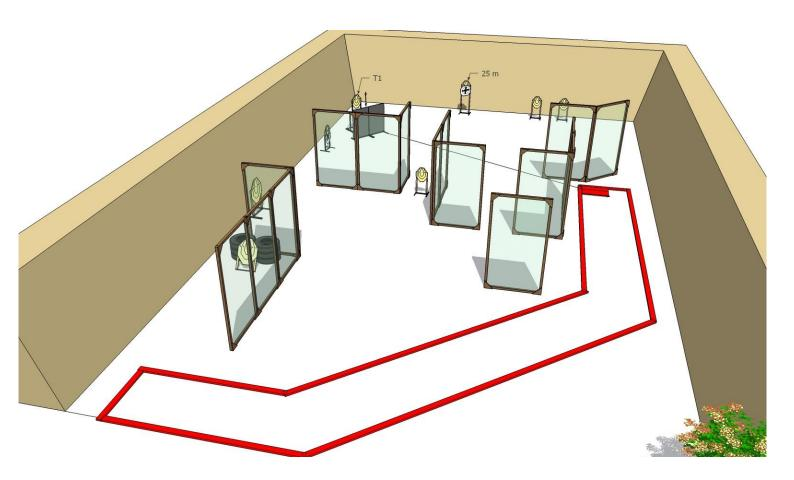
Type:	Long course of fire
Minimum number of rounds:	28
Targets:	3 IPSC Targets, 11 IPSC Mini Targets, 4 NO-SHOOTS
Possible points:	140
Start position:	Standing erect, one foot touching marked line,, with the rifle in the ready condition, held in both hands, stock touching the competitor at hip level, barrel parallel to the ground, trigger guard downwards, muzzle pointing downrange and with the fingers outside the trigger guard as denmonstrated
Rifle Ready Condition	Loaded (Option 1)
Time Starts:	On audible signal
Safety angles:	90 degrees left/right. Top of the backstop, if finger is inside the trigger guard.
Procedure:	After the starting signal, engage all targets Steping on metal activator activates moving target T1. All moving targets remains visible at the end of the movement.



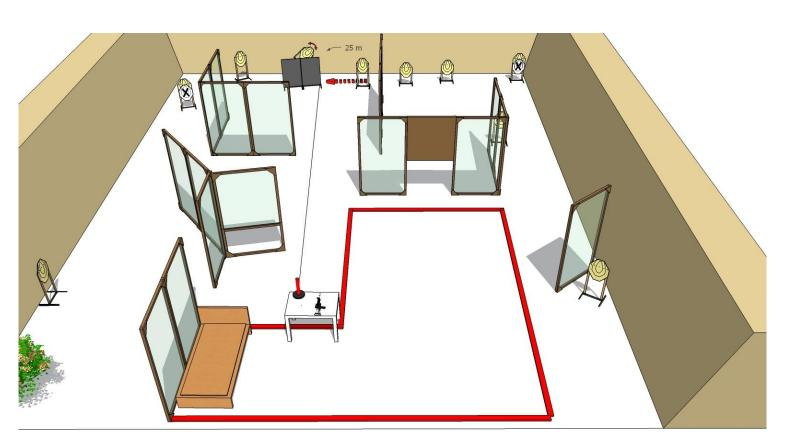
Type:	Short course of fire
Minimum number of rounds:	9
Targets:	9 IPSC Mini Targets, and 3 NO-SHOOTS
Possible points:	45
Start position:	Standing erect, with the rifle in the ready condition, held in both hands, stock touching the competitor at hip level, barrel parallel to the ground, trigger guard downwards, muzzle pointing downrange and with the fingers outside the trigger guard as denmonstrated
Rifle Ready Condition	Loaded (Option 1)
Time Starts:	On audible signal
Safety angles:	90 degrees left/right. Top of the backstop, if finger is inside the trigger guard.
Procedure:	After the starting signal, engage targets from within designated area with MINIMUM ONE SHOT PER TARGET.



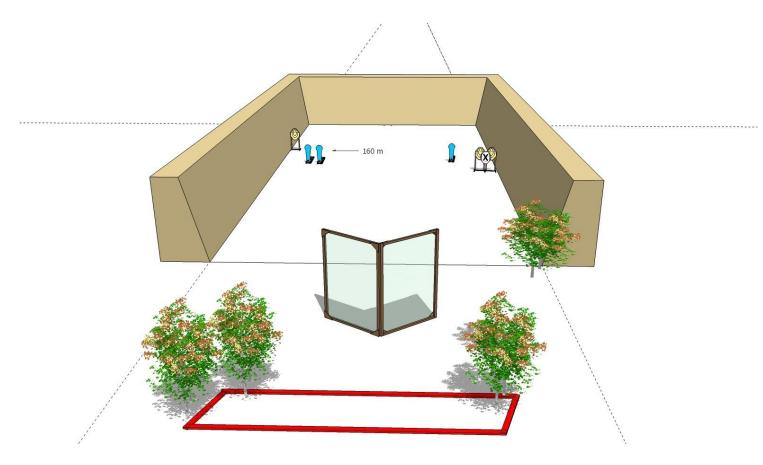
Type:	Short course of fire
Minimum number of rounds:	9
Targets:	2 IPSC Targets, 3 IPSC Mini Poppers, 2 IPSC Metal Plates
Possible points:	45
Start position:	Standing erect, with the rifle in the ready condition, held in both hands, stock touching the competitor at hip level, barrel parallel to the ground, trigger guard downwards, muzzle pointing downrange and with the fingers outside the trigger guard as denmonstrated
Rifle Ready Condition	Loaded (Option 1)
Time Starts:	On audible signal
Safety angles:	90 degrees left/right. Top of the backstop, if finger is inside the trigger guard.
Procedure:	After the starting signal, engage targets from within designated area. Popper P1 activates moving targets, which remains visible at the end of the movement.



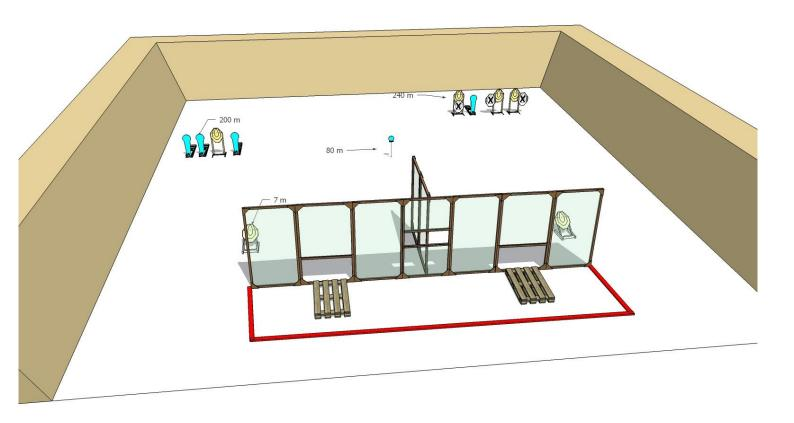
Type:	Medium course of fire
Minimum number of rounds:	16
Targets:	2 IPSC Targets, 6 IPSC Mini Targets, 2 NO-SHOOTS
Possible points:	80
Start position:	Standing erect, with the rifle in the ready condition, held in both hands, stock touching the competitor at hip level, barrel parallel to the ground, trigger guard downwards, muzzle pointing downrange and with the fingers outside the trigger guard as denmonstrated
Rifle Ready Condition	Loaded (Option 1)
Time Starts:	On audible signal
Safety angles:	90 degrees left/right. Top of the backstop, if finger is inside the trigger guard.
Procedure:	After the starting signal, engage all targets Steping on metal activator activates moving target T1. All moving targets remains visible at the end of the movement.



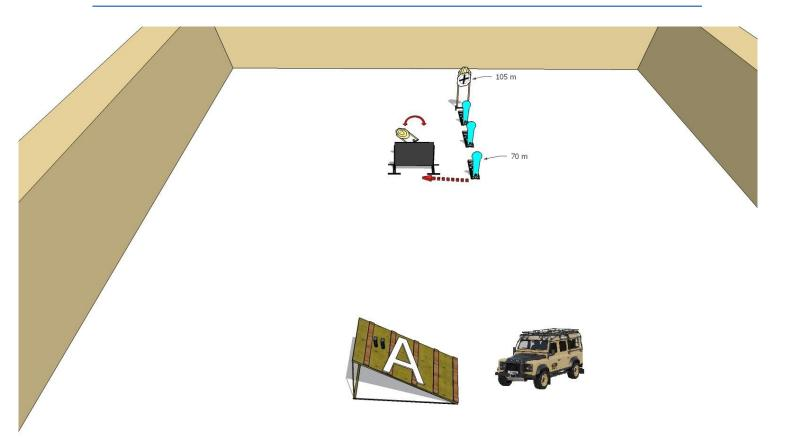
Type:	Medium course of fire
Minimum number of rounds:	20
Targets:	10 IPSC Mini Targets, 2 NO-SHOOTS
Possible points:	100
Start position:	Laying flat on the bed, with both hands behind the head, as demonstrated.
Rifle Ready Condition	Loaded (Option 2). Magazine filled and fitted, chamber empty and the action closed. Rifle laying flat on the table, on the mark, pointing downrange.
Time Starts:	On audible signal
Safety angles:	90 degrees left/right and top of the backstop.
Procedure:	After the starting signal, engage targets from within designated area. Pulling the handle will activate moivng target T1. All moving targets remains visible at the end of the movement.



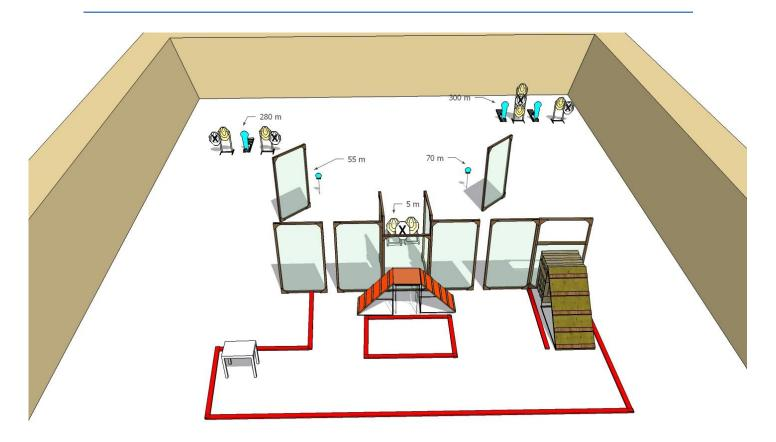
Type:	Short course of fire
Minimum number of rounds:	9
Targets:	3 IPSC Targets, 3 IPSC Poppers, 1 NO-SHOOTS
Possible points:	45
Start position:	Standing erect, with the rifle in the ready condition, held in both hands, stock touching the competitor at hip level, barrel parallel to the ground, trigger guard downwards, muzzle pointing downrange and with the fingers outside the trigger guard as denmonstrated
Rifle Ready Condition	Loaded (Option 1)
Time Starts:	On audible signal
Safety angles:	90 degrees left/right and top of the backstop
Procedure:	After the starting signal, engage targets from within designated area.



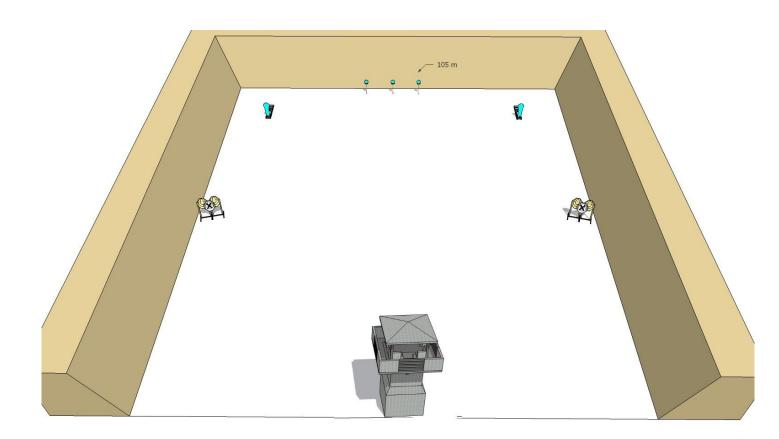
Type:	Medium course of fire
Minimum number of rounds:	17
Targets:	6 IPSC Targets, 4 IPSC Poppers, 1 IPSC Plate, 3 NO-SHOOTS
Possible points:	85
Start position:	Standing erect, with the rifle in the ready condition, held in both hands, stock touching the competitor at hip level, barrel parallel to the ground, trigger guard downwards, muzzle pointing downrange and with the fingers outside the trigger guard as denmonstrated
Rifle Ready Condition	Loaded (Option 1)
Time Starts:	On audible signal
Safety angles:	Flag left/right and top of the backstop.
Procedure:	After the starting signal, engage all targets



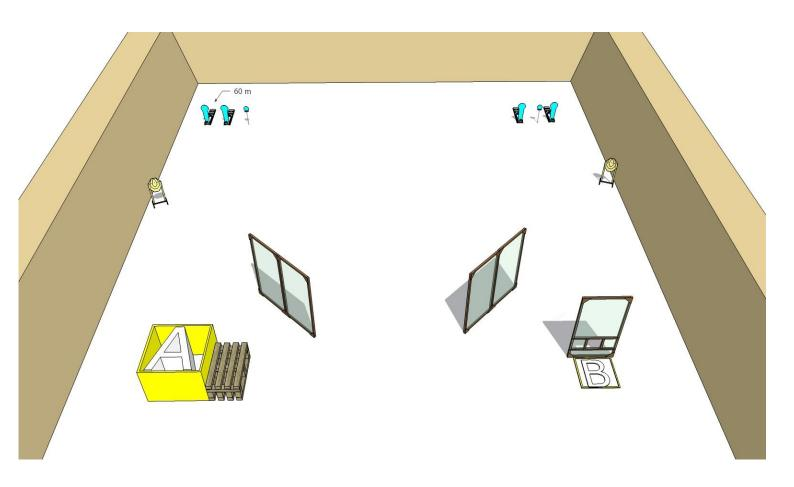
Type:	Short course of fire
Minimum number of rounds:	7
Targets:	3 IPSC Popper, 2 IPSC Target, 1 NO-SHOOT
Possible points:	35
Start position:	Sitting in the car, with safety belt on, both hands on the wheel - as demonstrated.
Rifle Ready Condition	Unloaded (Option 3): fixed magazine must be empty, detachable magazines removed and chamber must be empty. The action may be open or closed. Rifle placed in the trunk of the car as demonstrated, all magazines laying flat on the mark in the designated area A
Time Starts:	On audible signal
Safety angles:	Flag left/right and top of the backstop.
Procedure:	After the starting signal, engage all targets from designated area A. Popper P1 activates moving target T1. All moving targets remains visible at the end of the movement.



Type:	Medium course of fire
Minimum number of rounds:	19
Targets:	7 IPSC Targets, 3 IPSC Poppers, 2 IPSC Metal Plates and 5 NO-SHOOTS
Possible points:	95
Start position:	Standing erect, with the rifle in the ready condition, held in both hands, stock touching the competitor at hip level, barrel parallel to the ground, trigger guard downwards, muzzle pointing downrange and with the fingers outside the trigger guard as denmonstrated
Rifle Ready Condition	Loaded (Option 1)
Time Starts:	On audible signal
Safety angles:	90 degrees left, right flag and top of the backstop
Procedure:	After the starting signal, engage all targets.



Type:	Medium course of fire
Minimum number of rounds:	13
Targets:	4 IPSC Targets, 2 IPSC Mini Poppers, 3 IPSC Metal Plates and 2
	NO-SHOOTS
Possible points:	65
Start position:	Sitiing on the chair, as demonstrated.
Rifle Ready	Loaded (Option 2). Magazine filled and fitted, chamber empty and
Condition	the action closed. Rifle mounted in the tripod as demonstrated
Time Starts:	On audible signal
Safety angles:	Flag Left, / right and top of the backstop.
Procedure:	After the starting signal, engage targets from within designated
	area



Type:	Short course of fire
Minimum number of rounds:	10
Targets:	2 IPSC Targets, 4 IPSC MiniPopper, 2 IPSC Metal Plates
Possible points:	50
Start position:	Standing erect, one foot touching market line, with the rifle in the ready condition, held in both hands, stock touching the competitor at hip level, barrel parallel to the ground, trigger guard downwards, muzzle pointing downrange and with the fingers outside the trigger guard as denmonstrated in marked area A or B
Rifle Ready Condition	Loaded (Option 1)
Time Starts:	On audible signal
Safety angles:	45 degrees, left / right and top of the backstop.
Procedure:	After the starting signal, engage targets from within designated area A and B